

■ enquiries@innosonian.eu +44(0)3333 445534

# **Initial Situation**

3 sets of Cardio First Angel 2.0 devices were sent to Innosonian Europe for examination

# **Test Devices**

Inotech Kunststofftechnik GmbH: Cardio First Angel 2.0 Brayden: Brayden Pro Manikin (IM16-R)

### **Test Person**

Dr. Jonathan Smart, Global Product Development Director, Innosonian Europe

### **Test Date**

25.11.2021

# Review

Dr. Smart received 3 sets of Cardio First Angel 2.0 devices. He tested each device on a Brayden Pro (IM16-R) manikin connected to Brayden Online App (iOS iPad).

He tested each of the devices in turn (doing 60 chest compressions each time) and below.

Dr. Smart followed the instructions provided in the protective box.

During the compressions he listened for the two clicks from the device without looking at the real time feedback from the Brayden Pro Manikin and App – meaning, just guided by the 2 clicks of the Cardio First Angel 2.0 device.

Even without following the rhythm of the clicks (faster and slower) as recommended the depth-pressure relationship of the Cardio First Angel 2.0 devices have been achieved and are according to ERC requirements. Therefore, Innosonian states that their Brayden Pro Manikin (IM16-R) needs about 40 kg of elastic force to achieve 5 - 6 cm (from the Tomlinson et al paper / but also ERC Guidelines 2021)

### **Summary**

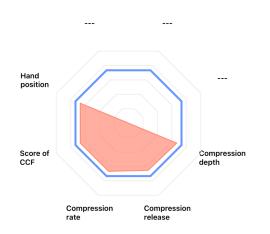
All tested Cardio First Angel 2.0 devices reached out the recommended depth of chest deformation which is required in ERC guidelines 2021.

### **Attachments**

3 Screenshots Measurement recording of the Brayden Pro Online App from the iPad- showing a summary spider chart, mean data and percentages for each device.

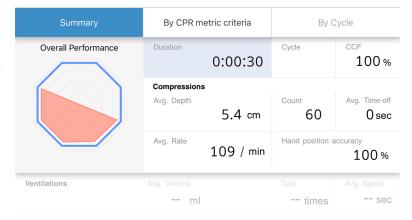
Overall

Score 100



Chest compression performance is very good

#### Detailed results



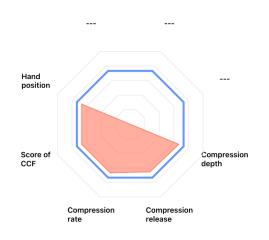
More information (quality of CPR) is available via 'Brayden Online Expert'

# Detailed results

1 Compression depth	Too Shallow	0 %	Good <b>100</b>	%	Too deep	0 %
2 Compression release	Incomplete   release	2 %	Good 98	%		
3 Compression rate	Too slow	0 %	Good <b>100</b>	%	Too fast	0 %
4 Score of CCF			100	)		
5 No. of compressions	Too few	%	Good	%	Too many	%
6 Hand position	Incorrect	0 %	Good <b>100</b>	%		
7 Ventilation volume	Too Little	%	Good	%	Too Much	%
8 Ventilation frequency	Too slow	%	Good	%	Too fast	%

Overall

Score 100



• Chest compression performance is very good

#### Detailed results



More information (quality of CPR) is available via 'Brayden Online Expert'

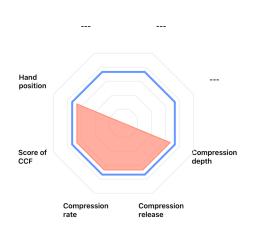
Detailed results

Summary By CPR metric criteria By Cycle

1 Compression depth	Too Shallow	2 %	Good 98	%	Too deep	0 %
2 Compression release	Incomplete release	2 %	Good 98	%		
3 Compression rate	Too slow	0 %	Good <b>100</b>	%	Too fast	0 %
4 Score of CCF			100			
5 No. of compressions	Too few	%	Good	%	Too many	%
6 Hand position	Incorrect	0 %	Good <b>100</b>	%		
7 Ventilation volume	Too Little	%	Good	%	Too Much	%
8 Ventilation frequency	Too slow	%	Good	%	Too fast	%

Overall

Score 100



Chest compression performance is very good

### Detailed results

Summary	By CPR m	etric criteria	Ву С	ycle	
Overall Performance	Duration	0:00:28	Cycle	100 %	
	Compressions Avg. Depth	5.4 cm	Count 60	Avg. Time-off O sec	
	Avg. Rate	113 / min	Hand position a	100 %	
Ventilations	Avg. Volume		Total	Avg. Speed	
	ml		times	sec	

More information (quality of CPR) is available via 'Brayden Online Expert'

### Detailed results

Summary	By CPR metric criteria	By Cycle

1 Compression depth	Too Shallow	2 %	Good 9	8 %	Too deep	0 %
2 Compression release	Incomplete release	0 %	Good <b>10</b>	0 %		
3 Compression rate	Too slow	0 %	Good 9	8 %	Too fast	2 %
4 Score of CCF			100	0		
5 No. of compressions	Too few	%	Good	%	Too many	%
6 Hand position	Incorrect	0 %	Good <b>10</b>	0 %		
7 Ventilation	Too Little	%	Good	%	Too Much	%
volume						